
Venus





designer stone solutions





Venus









GRI0021 Light Grey 300x600mm

GRI0023Ivory Matt
300x600mm

GRI0025Mid Grey
300x600mm


GRI0027 Dark Grey 300x600mm



GRI0022Light Grey
600x600mm



GRI0024Ivory Matt
600x600mm



GRI0026Mid Grey
600x600mm



GRI0028

Dark Grey
600x600mm


Venus

SPECIFICATIONS

Material	Porcelain
Edge type	Rectified
Sizes	300x600mm and 600x600mm
Thickness	10mm
Slip rating	P3
Applications	Indoor, floors, walls
Faces	600x600 - 16 300x600 - 32

	pcs/box	m2/box	kg/box	box/pallet	m2/pallet	kg/pallet
300x 600mm	8	1.44	30.5	40	57.6	1220
600x 600mm	4	1.44	30.5	40	57.6	1220







Melbourne Head Office 2/1 Kitchen Road, Dandenong South VIC 3175 www.designerstonesolutions.com.au sales@designerstonesolutions.com.au o3 9706 5245

Disclaimer: Slip ratings, tile colours, shades and sizing can vary between productions and we recommend confirmation at the time of specifying and ensuring the products are dry laid before being fixed.. Colours depicted in this catalogue may vary to the actual tile. We are not responsible for typographical errors and we make every effort to ensure the accuracy of the information published in our catalogues and websites. The information stated in this catalogue is subject to change at any time without notice.