


Feature Wall: Lux Desert Polished






Wall: Lux Deva Polished Wall: Lux Desert Polished

LUX DEVA




PAM0018 Lux Deva Polished 600x1200mm



LUX DESERT



PAM0019 Lux Desert Polished 750x1500mm



LUX

Material: Porcelain

Edge Type: Rectified

Sizes: Deva: 600x1200mm

Desert: 750x1500mm

Thickness: 10.5mm

Number of Faces: Deva: 16

Desert: 14

Finish & Slip Rating: Polished

Variation Rating: V2

Applications: Wall, Floor, Internal

Made in: Spain

	pcs/box	m2/box	kg/box	box/pallet	m2/pallet	kg/pallet
600 x 1200	2	1.44	34.5	32	46.08	1104
750 x 1500	1	1.13	28	40	45.20	1808





Melbourne Head Office

2 / 1 Kitchen Road, Dandenong South VIC 3175 www.designerstonesolutions.com.au sales@designerstonesolutions.com.au 03 9706 5245

Disclaimer: Slip ratings and tile colours/shades can vary between productions and we recommend confirmation at the time of specifying. Colours depicted in this catalogue may vary to the actual tile. We are not responsible for typographical errors and we make every effort to ensure the accuracy of the information published in our catalogues and websites. The information stated in this catalogue is subject to change at any time without notice.